All-in-One Cartridge: CWAA0683 SmartKit<sup>®</sup> Print Cartridge 3K @5% ISO 19752

For more information or for your nearest authorised Fuji Xerox Printers reseller,

visit our web site or call:

1300 793 769

New Zealand

0800 993 769

(86) 10 5824 5000

Hong Kong (852) 2 513 2646

(82) 2 528 5807

**Malaysia** (60) 3 7957 9988

Singapore (ASEAN Headquarters) (65) 6351 0118

China

Korea

Taiwan

Thailand

Vietnam

(84) 8 829 0038

www.fxprinters.com

(886) 2 8788 1758

Supplies

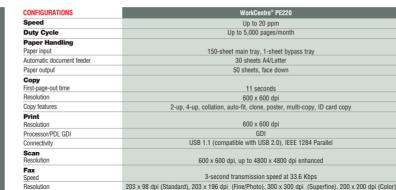
print : copy : scan : fax



# Blazing speed! Cool price! Easy to use!

Print. Copy. Fax. Scan.





#### SPECIFICATIONS

Copying Speed: Up to 20 cpm Letter/A4 Resolution: 600 x 600 dpi First Copy Out: 11 seconds

### Printing Technology: Laser black-and-white

Speed: 20 ppm Letter/A4 Resolution: 600 x 600 dpi First Print Out: 11 seconds Page Description Language (PDL): GDI Memory: 10 MB Print Drivers: Windows 95 XP. Mac OS 10.3. Linux Interfaces: USB 1.1 (compatible with USB 2.0). IFFF 1284 Parallel

Scanning Compatibility: TWAIN standard (Windows 98, ME, 2K, Mac, Linux), WIA standard (Windows XP)

#### Scan Resolution Optical: 600 x 600 dpi Enhanced: Up to 4800 x 4800 dpi

Color: 24-bit Mono: 1-bit for line art, halftone Gravscale: 8-bit **Bundled Scanning Software** PaperPort® SE 10.0

OmniPage® SE 3.0

\*Based on CCIT No. 1 chart at standard resolution

Faxing Compatibility: ITU-T Group 3. ECM Transmission Speed: Approx. 3 seconds/page at 33.6 Kbps Modern Speed: 33.6 Kbps Data Compression: MH/MR/MMR .IPEG (color)

Memory: 2 MB (approximately 160 pages) Resolutions

Standard: 203 x 98 dpi Fine: 203 x 196 dpi Superfine: 300 x 300 dpi Photo: 203 x 196 dpi Color: 200 x 200 dpi

#### Media Handling Input Paper Capacity Main Tray: 150 sheets Minimum size: 76 x 127 mm

Maximum size: 216 x 356 mm Weight: 60 - 90 gsm Bypass Tray: 1 sheet Minimum size: 76 x 127 mm Maximum size: 216 x 356 mm Weight: 60 - 165 gsm

Document Handler: 30 Sheets Width: 142 - 216 mm Length: 148 - 356 mm

Weight: 60 - 90 asm Output Capacity: 50 sheets (face down) Media Types: Plain paper, envelopes, labels, postcards, transparencies

For more information, please contact

#### Physical Dimensions (W x D x H) 438 x 374 x 368 mm Weight: 10.4 kg

#### Operating Environment Temnerature

Maximum Range: 10° - 32°C Recommended Range: 16° - 30°C

#### Maximum Range: 20 - 80% Recommended Range: 30 - 70%

Electrical Power: 220-240 VAC, 50/60 Hz, 2.5 A Maximum Power Consumption: 350 watts ENERGY STAR® compliant

## General Specifications Memory: 16 MB

Device Management: ControlCentre™ 5.0 All-in-One Cartridge: SmartKit® Print Cartridge 3k @ 5% ISO19752 Duty Cycle: 5.000 (maximum) Recommended Average Monthly Volume: Up to 750 pages Safety Agency Approvals: UL Safety and



Xerox printers. Xpect more.

















## WorkCentre PE220 Multi-function Laser Printer

print copy scan fax

## All You Need to Do It All.


The new WorkCentre PE220 performs any job fast. A new. easy-to-use interface puts control of essential features right at your fingertips. Get all the functions of a printer, copier, scanner, and fax in one hard-working package at a price you can afford.

The WorkCentre PE220. The wise choice for a fast and efficient multifunction laser printer that fits in anywhere.



## Clean Digital Copies

- Fast 20 copies-per-minute
- 30-sheet Automatic Document Feeder Scan-once-print-many
- Electronic collation
- First-copy-out-time of 11 seconds





- Up to 4800 x 4800 dpi resolution\*
- Scan to PC via USB or parallel
- Document management and OCR software included

### Fast Laser Faxes

- Fast 3-second/page sending at 33.6 Kbps
- Send color faxes
- 72-hour power back-up



The new WorkCentre PE220 has the features and speed for any work environment. Combining four-function versatility and desktop convenience with superb ease-of-use, the WorkCentre PE220 is loaded with timesaving and innovative features at a very affortable price.



## Big performance in a small fit

The space saving design of the WorkCentre PE220 allows it to fit into just about any work environment making it ideal for:

- Small businesses
- Branch offices
- Small workgroups
- Individual users



## Clean, efficient laser printing

At print speeds of up to 20 ppm\* the WorkCentre PE220 keeps your office humming. Produce razorsharp grayscale laser prints at a true 600 x 600 dpi. The perfect printer for presentation-quality reports, OHPs, and other business documents.



#### Razor sharp copying

Copies never looked so good and copying was never so fast. Scan once and make up to 99 copies from a single document at up to 20 cpm. The WorkCentre PE220 also comes with two great new features - ID Copy and Auto-Fit.

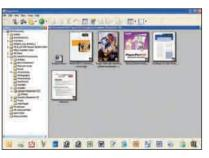
- ID Copy automatically prints both sides of a business card, ID card, or other small, two-sided document on the same side of a page.
- Auto-Fit ensures no paper wastage by automatically reducing or enlarging the original to fill the entire printable area of the paper.



#### Great color and monochrome scanning

The 24-bit color and 8-bit grayscale 600 x 600 dpi scanner\* reveals every nuance of your originals. For easy scanning and document management the WorkCentre PE220 comes with ScanSoft PaperPort® SE 10.0 and OmniPage® SE 3.0. Additionally, the WorkCentre PE220 is TWAIN compatible for Windows 98/ME/2000, Macintosh, and Linux and Windows Image Acquisition (WIA) compatible for Windows XP.

\*4800 x 4800 dpi enhanced





## Full-featured fax capability

The WorkCentre PE220 makes faxing guick and easy. Send faxes at speeds of up to 3 seconds per page. Store up to 160 pages in the roomy 2 MB fax memory. A variety of resolution modes are provided for any kind of document (Standard, Fine, Superfine, Photo, and Color), You'll also appreciate the included ControlCentre 5.0 software that makes fax set up and configuration a breeze. Use the ADF for single sheets up to 8.5" x 14" or send bound documents from the flat-bed scanner.



